

Visual Arts


Art I 6th Grade Exploration ACT II



























Artist Dayana Andia Nava 9 Medium Tempera Paint, Sharpie Title The Sour patch Kids Year 2022

I Created a sour patch Kids close up. I created this by first Sketching out the lego and zooming on the part that I wanted, then I started tracing out the Outlines colored sharpies then with normal black Sharpie. I Started by first outlining with a green paint for the sour part, then the patch with an Orange. The hardest part was probally finding the exact shadle OF yellows and green Inside the letters. I created this aftwork because sour patch kids were one of my favorite candys ever as a Child. I really enjoyed making this.




Artist Ameera Aklila
Medium Construction paper
Title Colorful Perspect: ve
Year 2022
I created this actwork using different
colors and shapes of construction
Paper. I enjoyed making this artwork
because it allowed more creativity
and I deas to come through the
most challenging part of this project was cutting out the shapes and
was cutting out the shapes and
glueing it. V











Anist Zeenat Jamil Medium Sharpe tissue Marker Title Spring glow Year 2022

The title of my artwork is spring glow. My artwort was inspired by nature and flowers and butterfly The most challenging part about this porject was glueing the tissue paper. I made this piece because I love flowers and butterfly.



























Artist Mira Rabichenko Medium Tempera paint Title Old Memories Year 2022

I created a slightly divity vintage room representing memories collecting aver time. I created this peice by using a watercolor base, with tempera paint details. I created this artwork because I thought it would be an intruiting consept bot making a pretty perfect artwork, but something more real. I used overlapping with different points I also tried to highlight my foregrowt and the back wall centrasting my artwork.




Artist Lila Horne Medium colored pencils, pencil Title Sunset in the OBX Year 2022 The title of my artwork is Sunset in the OBX. I created it by using colored pencils. My artwork was inspired by my house in the Outer Banks and my dogs. I am most proud of either the dogs that I drew or the sunset. The most challenging part about this project was sketching it out.









Artist Stylor Johnson Medium Tissue Paper, construction poper, colored pencils Title The Truffula Year 2022 My artwork was inspired by the trees from the book and movie, The Loray. I used 3 overlapping layers of construction and tissue paper to make the effect of the Swirl in truffula trees. I also used lines of construction paper to make the Stripped branches. Supporting the trees.



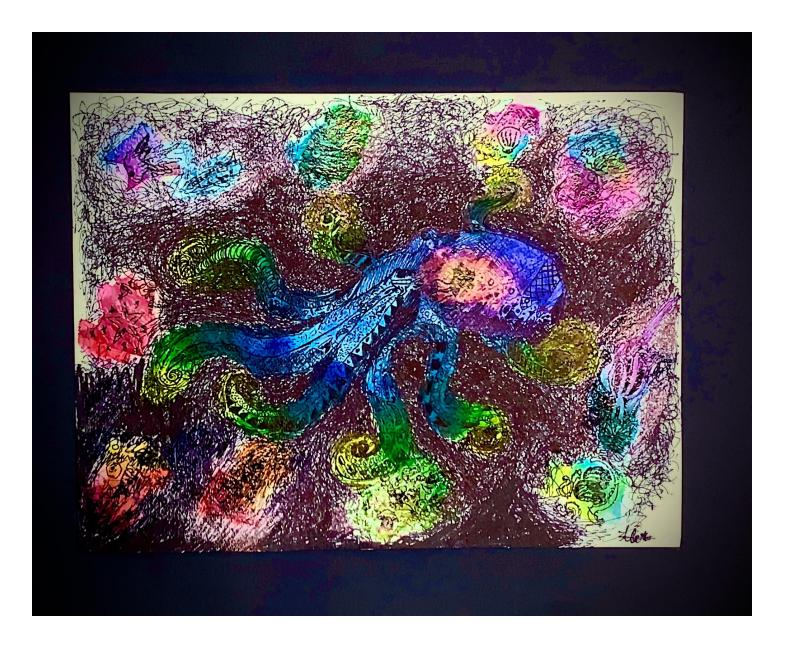






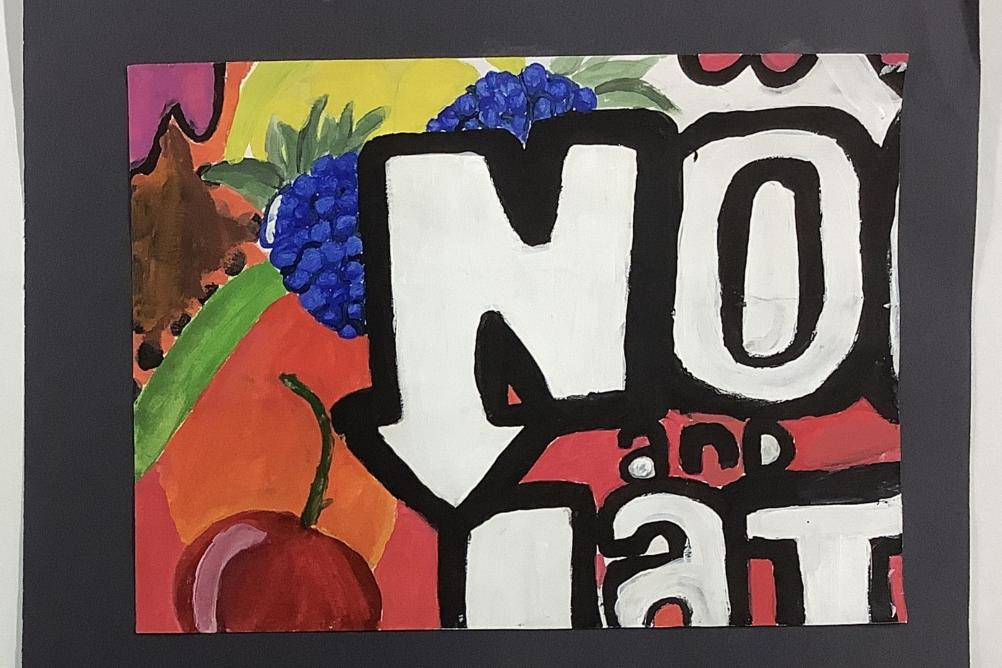
Medium Tempera paint, colored shar
Title Candy


The title of my artwork is candy. I created my artwork by Using tempera paint and colored sharple. The most challenging part about this painting was trying not to paint into the white spots that are supposed to be white. My artwork was inspired by one of my favorite candys. I am most provd of the balloon in the middle because that made my artwork look better and realistic.





































Name OSLUN E: LolZEL Planning Page Name Joshua Eiholzer

Date<u>See13012022</u> Project #N/A

Artist Statement

Directions: Complete an artist statement about your artwork (5-7 sentences). What are you most proud of? What medium (materials) did you use? What was most challenging? Why is this piece meaningful to you? What is the artwork about? What is the title of your piece?


Title Toon Eink
and it into front
W didwing is a didwing of from minister I
character of reserve was one of the F.H.
games I ever flored and house to the
and saming average i wanted and the local set water
the skin tone alternation the basic color dod speak
Spiona. I do however when the stadded of the
tanic, lecause the didning, would look about with being
Realt. The game will wall a vi dot zerda game
and I high recommenta it or one to
a) one of formation of the second sec
























Artist Nora Chism	State State
Medium <u>Collage</u>	
Title Cartus	
Year 2022	

The title of my artwork is caltus. My artwork was inspired
by a cactus. I made this peice because like cacti.
My collage uses various shalles of green, blue and purple. I
have never done a collage before, and I really think that this
has helped me good as an artist. I am most proud of the flower
by the cartus. I enjoyed making this because it was something
I have never done before!



Artist Dayana Andia Nava & Medium Tompera Paint, Sharpie Title The Sour patch Kids Year 2022

I Created a sour patch Kids close up. I Created this by first sketching out the logo and zooming on the part that I wanted, then Istarted tracing out the Outlines colored sharpies then with normal black Sharpie. I Storted by first outlining with a green paint for the sour part, then the patch with an Orange. The hardest part was probally finding the exact shade OF yellows and green Inside the letters. I created this artwork because sour patch kids were one of my favorite candys ever as a child I really enjoyed making this.



Artist Nora Chism Medium Drawing; Pennil & Blending stumps Title Emotion Year 2022

The title of my artwork is "Enotion". I creeted my peice by using pencil and blunding stumps. I find this peice meeningful bucase this is the first time I could capture emotion. I enjoyed areating this because I love drawing people. The hardele part of making this wes the sympetry because that is something. I struggle with. I am very proved of how real it looks! My artwork was inspired by a reel on instagran I saw this reel shows the user drewing a person with the two halfs prortraying different emotions and I though that was real!